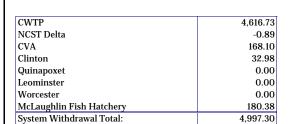


# **Water Watch for February 2020**

### Withdrawal



#### CWTP + NCST Delta + CVA + Clinton + Quinapoxet + Leominster + Worcester + McLaughlin Fish Hatchery



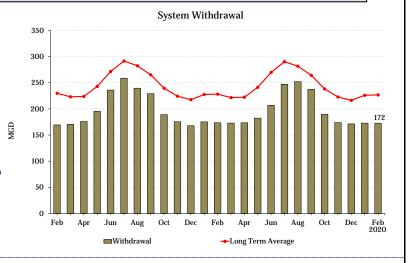
 February's 2020 Withdrawal:
 172.32 MGD

 Departure from last year:
 -1.19 MGD

 February's 36 year Average:
 226.67 MGD

 Year to Date Average:
 172.58 MGD

 Last 12 Month's Average:
 195.98 MGD



### **Yield**

System Withdrawal + Quabbin Change + Swift River Release + Wachusett Change + Nashua River Release + Seepage + Wachusett Aqueduct - Pine Hill Overflow

System Withdrawal	4,997.30
Quabbin Change	6,870.00
Swift River Release	980.14
Wachusett Change	180.59
Nashua River Release	284.34
Seepage	26.10
Wachusett Aqueduct	0.00
* Maintenance Flow *	23.92
Cosgrove Aqueduct Drain	0.00
Pine Hill Overflow	197.23
Total:	13,165.17

 February's 2020 Yield:
 453.97 MGD

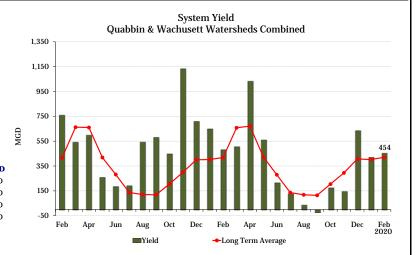
 Departure from Last Year:
 -28.32 MGD

 February's 36 year Average:
 419.71 MGD

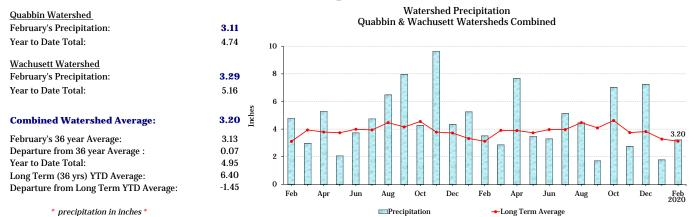
 Year to Date Average:
 437.58 MGD

 Last 12 Month's Average:
 357.72 MGD

 Yield as a % of February's 36 year Average:
 108.2%



## **Precipitation**



## **Change in Reservoir Storage**

	Quabbin Reservoir			Wachusett Reservoir		
Date	Elevation	Volume	% Capacity	Elevation	Volume	% Capacity
03/01/20	527.45	392,520	95.2%	390.69	60,063	91.4%
02/01/20	526.54	385,650	93.5%	390.55	59,882	91.1%
Difference	0.91	6,870	1.7%	0.14	181	0.3%